184-65



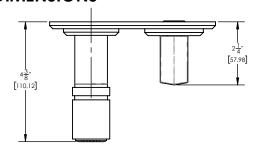
PRODUCT FEATURES

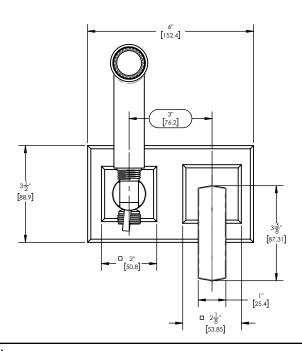
- Style: Contemporary
- Collection: Radi
- Temperature Controlled By Handles
- Lever Handle

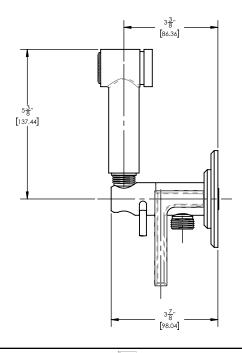
TECHNICAL DETAILS

Number of Handles: 1 Handle Turn Angle: Quarter Turn Installation Type: Wall Mounted Primary Material: Brass Valve Material: Ceramic Flow Restriction: 1.8 GPM Water Pressure Maximum: 85 PSI Water Pressure Minimum: 20 PSI Water Pressure Recommended: 60 PSI

■ PRODUCT DIMENSIONS







www. phylrich.com

CODES & STANDARDS